DRAWING NUMBER
D 2401 1400-086

BLACK FACE, WHITE
LETTERING
TEXT: 9 POINT ARIAL BOLD

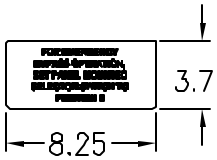

DETAIL "B"

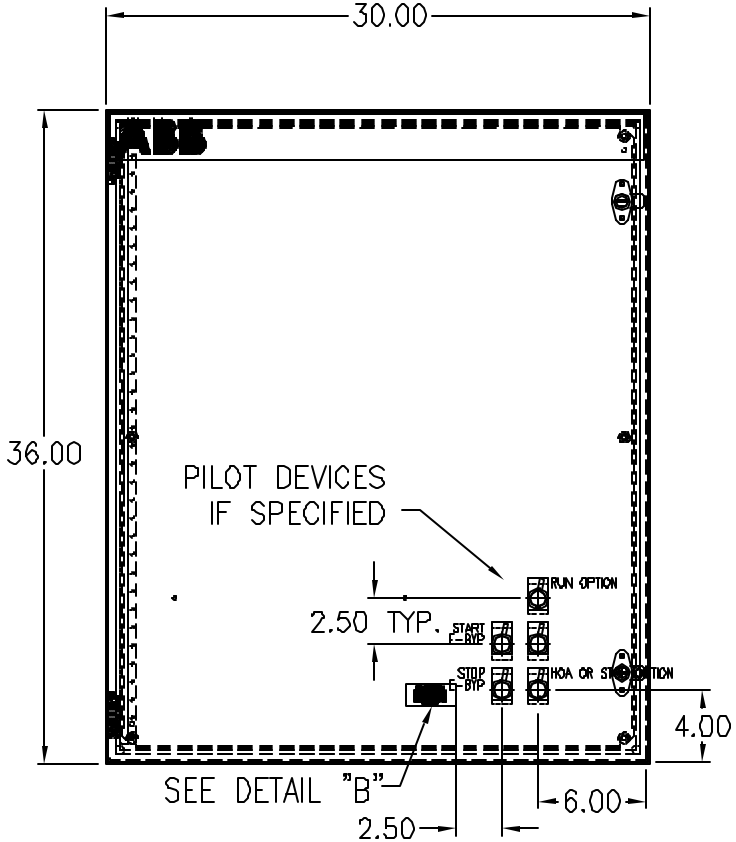

FRONT VIEW

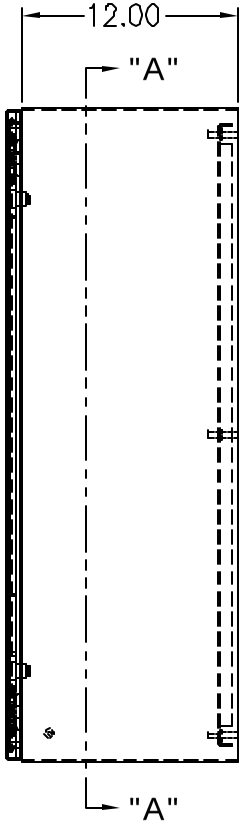

SIDE VIEW

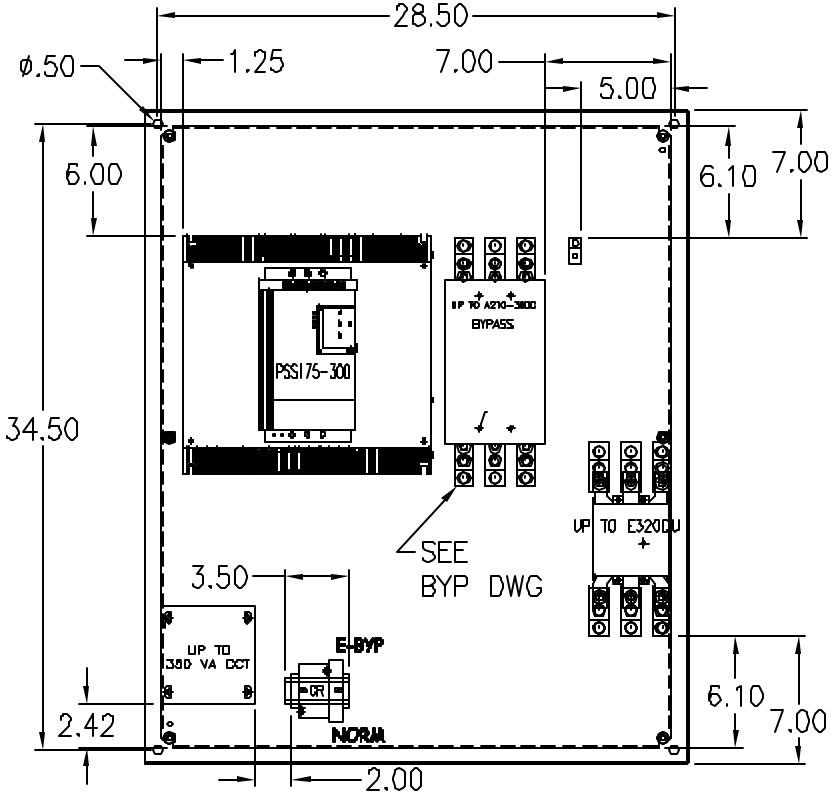

SECTION "A"-"A"

PANEL SIZE 34.20" X 28.2"

NOTES:

1) PLACE RUN LIGHT ABOVE DEVICE USED TO STOP MOTOR.
2) FOR MODELS EQUIPPED WITH HOA AND START-STOP, PLACE STOP TO LEFT OF HOA. PLACE LIGHT ABOVE HOA OR START IF REQUIRED.

SHOP

REV. LET.	REVISIONS	DATE	REV OR APPD BY

DO NOT SCALE DRAWING
SCALE 3/32 — DIMENSIONS ARE IN INCHES
Material: C-SD363012 36 X 30 X 12 NEMA 4, 12
Finish:

STANDARD TOLERANCES

2 PL DEC.	3 PL DEC.	ANGLES
±.030	±.030	±1°

THIS DRAWING IS THE PROPERTY OF ABB Inc. AND CONTAINS PROPRIETARY AND CONFIDENTIAL INFORMATION WHICH MUST NOT BE DUPLICATED, USED OR DISCLOSED OTHER THAN EXPRESSLY AUTHORIZED BY ABB Inc.

ABB Inc.

DATE 6/14/04
DRAWN NJH
CHK'D
APPR'D
PAGE 1 OF 1

REV. A
SIZE A

TITLE
PANEL LAYOUT
SFT STR PSS 175-300

DRAWING NUMBER
D 2401 1400-086